LMAS DISTRICT HEALTH DEPARTMENT



AGENCY ANNUAL REPORT

FISCAL YEAR 2013

OCTOBER 1, 2012 – SEPTEMBER 30, 2013

WWW.LMASDHD.ORG

OUR MISSION

"Dedicated to providing county residents with disease prevention, environmental hazard protection, health promotion and emergency management through education and advocacy."

> Approved by LMAS Board of Health February 3, 2014



MESSAGE TO THE COMMUNITY

It is my privilege to present the Fiscal Year 2013 (FY13) Annual Report of the Luce-Mackinac-Alger-Schoolcraft District Health Department (LMAS). FY13 was an exciting year for LMAS, a year in which LMAS was able to restore lost services and to provide new services. Even more exciting was the fact that LMAS was able to add these services without increasing any costs to the taxpayers and for a third consecutive fiscal year had revenues that exceeded expenses.

The beginning of FY 13 saw the return of the Maternal Infant Health Program (MIHP) at LMAS through a partnership with Little Ones of the U.P., LLC. The MIHP is a home visiting program for pregnant women and infants. The MIHP provides assessment, education, referral and care coordination to improve the health and well being of the mother and child.

In the spring of 2013, LMAS underwent our annual financial audit and our 3-year Local Health Department Accreditation Review. The annual financial audit was outstanding, as LMAS had no findings or recommendations for correction. The accreditation review was also very good. In several program areas LMAS "met" all program requirements and even received special recognition in some cases. There were a couple of programs that needed minor improvements, such as the food service program, family planning and immunizations. Plans of Correction have been submitted and accepted for those programs and with the implementation of these plans LMAS will receive full accreditation for the next three years.

During the summer of FY13, LMAS conducted a search for a new Emergency Preparedness Coordinator (EPC) as Mark McCune, the then current EPC, announced he would retire at the end of FY13 after an outstanding 35 year career with LMAS. Following a thorough search LMAS was able to hire Kerry Ott as the new EPC. Kerry was able to work with Mark McCune during the months of August and September to ensure a seamless transition in the LMAS Emergency Preparedness Department.

Toward the end of FY13, LMAS was approached by the Eastern Upper Peninsula Intermediate School District (EUPISD) to have LMAS become the fiduciary agency and oversee the Community Adolescent Health Center (CHAC) Grant at Tahquamenon Area Schools (TAS). LMAS accepted this offer and received approval from the Michigan Department of Community Health (MDCH) to become the CHAC grantee. At the adolescent health center LMAS provides acute care and mental health care for the students at TAS, a model LMAS would like to expand to other interested schools in the future.

It is without question that LMAS would not have been able to achieve these accomplishments without the hard work and dedication of LMAS staff. In addition to staff contributions LMAS would like to thank our community partners that enabled LMAS to have a successful FY13 including: LMAS Board of Health, local county commissions, local hospitals, Sault Tribe, local schools, local businesses, state agencies and most of all, our county residents that we are grateful to serve.

Respectfully,

Nicholas Derusha, REHS Health Officer

ADMINISTRATIVE STAFF

Nicholas Derusha Dr. James Terrian Debbie Hoder Shaunta Bosanic Amy Pavey Ann Ison Mark McCune Paula Charbonneau Health Officer/Environmental Health Director Medical Director Personal/Family Health Business Manager Information Technology Coordinator Finance Director Human Resource Manager Emergency Preparedness Coordinator Administrative Assistant

BOARD OF HEALTH

Luce County Rita Lemanek, Vice Chair Nancy Morrison

Mackinac County Calvin McPhee, *Chair* James Hill

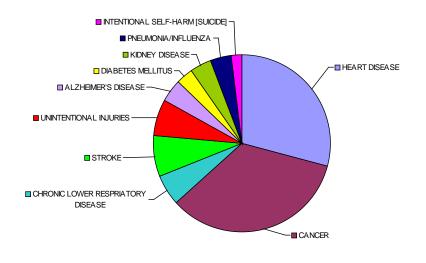
Alger County Esley Mattson Joseph VanLandschoot

Schoolcraft County Daniel LaFoille Allen Grimm

2

COUNTY HEALTH PROFILES

LEADING CAUSES OF DEATH, 2011 LMAS DISTRICT HEALTH DEPARTMENT/MICHIGAN TOTALS



| Rank Cause of Death Rank | | Number of Deaths | | | Age-Adjusted Rate of Deaths | | | |
|--------------------------|------------------------------------|------------------|----------|--------|-----------------------------|----------|-------|-------|
| МІ | | for District | District | МІ | U.S. | District | MI | U.S. |
| 1 | Heart Disease | 2 | 87 | 23,505 | 596,339 | 153.1 | 201.6 | 173.7 |
| 2 | Cancer | 1 | 101 | 20,355 | 575,313 | 176.7 | 177.2 | 168.6 |
| 3 | Chronic Lower Respiratory Diseases | 5 | 17 | 5,230 | 143,382 | * | 45.9 | 42.7 |
| 4 | Stroke | 3 | 22 | 4,451 | 128,931 | 38.3 | 38.7 | 37.9 |
| 5 | Unintentional Injuries | 4 | 20 | 3,890 | 122,777 | 57.5 | 37.4 | 38.0 |
| 6 | Alzheimer's Disease | 6** | 12 | 2,879 | 84,691 | * | 24.6 | 24.6 |
| 7 | Diabetes Mellitus | 8 | 9 | 2,771 | 73,282 | * | 24.2 | 21.5 |
| 8 | Pneumonia/Influenza | 6** | 12 | 1,737 | 53,667 | * | 15.0 | 15.7 |
| 9 | Kidney Disease | 7 | 11 | 1,623 | 45,731 | * | 14.1 | 13.4 |
| 10 | Intentional Self-Harm (Suicide) | 9 | 6 | 1,216 | 38,285 | * | 12.1 | 12.0 |
| | TOTAL | | 397 | 89,473 | 2,512,873 | 716.8 | 784.6 | 740.6 |

Note: Rates are per 100,000 population. The causes of death are listed in order of the 10 leading causes of death for Michigan residents in 2011.

Death records with gender not stated are included only in the "Total" column. *: An asterisk (*) indicates that the data do not meet standards of reliability or precision. **. Tie

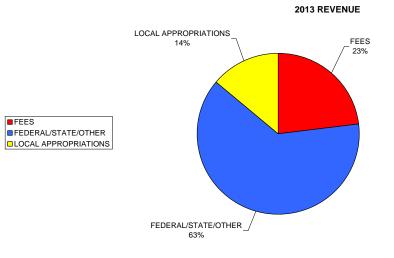
Source: 2011 Geocoded Michigan Death Certificate Registry. Division for Vital Records & Health Statistics, Michigan Department of Community Health; Population Estimate (latest update 9/2012), National Center for Health Statistics, <u>U.S. Census Populations With Bridged Race Categories</u>.

2011 CDC/NCHS National Vital Statistics System. Mortality, Preliminary Data



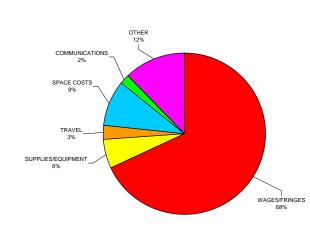
FINANCIALS

| Total Revenue: | \$2,2 | 237,759 |
|---|-------------------|---------|
| Total Expenses: | \$2, ⁻ | 165,473 |
| Net Revenue/Expenses: | \$ | 72,286 |
| NOTE: Preliminary numbers, not yet audited. | | |



| FY 2013 BUDGET REVENUE | | | | | | | | |
|---|--|--|--|--|--|--|--|--|
| FEES FEDERAL/STATE/OTHER LOCAL APPROPRIATIONS | 514,584.00 1,411,057.00 312,118.00 | | | | | | | |
| TOTAL | 2,237,759.00 | | | | | | | |





| FY 2013 BUDGET EXPENDITURES | | | | | | | |
|-----------------------------|--------------|--|--|--|--|--|--|
| WAGES/FRINGES | 1,476,324.00 | | | | | | |
| SUPPLIES/EQUIPMENT | 123,488.00 | | | | | | |
| TRAVEL | 61,632.00 | | | | | | |
| SPACE COSTS | 194,856.00 | | | | | | |
| COMMUNICATIONS | 45,100.00 | | | | | | |
| OTHER | 264,073.00 | | | | | | |
| | | | | | | | |
| TOTAL | 2,165,473.00 | | | | | | |



■ COMMUNICATIONS

OTHER



PROGRAMMING OVERVIEW

Emergency Preparedness (EP) Department

Like each of the respective counties we represent, we have an EP Department. However, our EP Department is strictly focused public health threats, such as disease outbreaks and pandemics. A recent example would be the 2009 H1N1 pandemic. Our EP Department works with community partners to train, plan and conduct exercises to ensure our communities are better prepared to respond to public health emergencies.

Environmental Health (EH) Division

Our EH Division protects the public from waterborne, foodborne and other vectorborne diseases. This is accomplished through permitting, inspecting and educating. The EH Division is responsible for the following programs within the district: food service sanitation, water supply, sewage disposal, campgrounds, soil erosion, swimming pools, campgrounds, rabies, complaint investigation, radon and beach monitoring.

Personal Family Health (PFH) Division

The LMAS PFH Division utilizes primary, secondary and tertiary prevention techniques to prevent disease and improve the health of our clients and communities. Our PFH Division delivers services in the following areas: immunizations, breast and cervical cancer prevention, family planning, women, infants and children (WIC), maternal and infant health, communicable disease investigation, sexually transmitted disease investigation, tuberculosis control, hearing screening and vision testing.



Capability 1: Community Preparedness

Community preparedness is the ability of communities to prepare for, withstand, and recover — in both the short and long terms — from public health incidents.

Capability 2: Community Recovery

Community recovery is the ability to collaborate with community partners, (e.g., healthcare organizations, business, education, and emergency management) to plan and advocate for the rebuilding of public health, medical, and mental/behavioral health systems to at least a level of functioning comparable to pre-incident levels, and improved levels where possible.

Source: http://www.cdc.gov/phpr/capabilities/DSLR_capabilities_July.pdf

| LMAS EP Planning Meetings FY2013 | | LMAS EP Communication Tests/Exercises FY 2013 |
|---|----|--|
| County Emergency Management | 16 | LMAS <i>(internal)</i> 12 |
| Region 8 EPCs | 12 | Reg8 Emergency Mgmt12 |
| State EPC | 10 | Equipment Maintenance 12 |
| Closed POD Planning | 5 | SNS Call Downs 4 |
| Ũ | | State (OPHP) 1 |
| Reg8 Health Care Coalition | 5 | 800Mhz Radio Rebanding 1 |
| Reg8 Exercise Planning (with EM and EPCs) | 1 | Virtual LMAS Staff Assembly Drill 1 |

| LMAS Emergency Preparedness Exercises – FY 2013 | |
|---|---|
| Reg8 Virtual EOC – Eteam* | 9 |
| Reg8 WebEOC (*MICIMS – replaced Eteam) | 3 |
| State SNS (OPHP) | 1 |
| Virtual LMAS Staff Assembly Drill | 1 |
| MI-Volunteer Registry Call Down (with Schoolcraft Memorial Hospital) | 1 |
| Schoolcraft Memorial Hospital Evacuation (drill practiced with actual patient move to new SMH location in April 2013) | 1 |

| LMAS EF | P Trainings FY 2013 |
|---|---------------------------------|
| FEMA – NIMS Compliant (all LMAS staff) | MI-HAN <i>(EPC)</i> |
| SNS Training (all LMAS staff) | MI-SNS Sharepoint (EPC) |
| MI-CIMS (LMAS EPC and IT) | CDC CERC – Basic (EPC) |
| MI-Vol Registry (EPC) | CDC Pandemic Flu (EPC) |
| FEMA IS 242a (EPC) – Effective Communication | |
| FEMA IS 250a (EPC) – Emergency Communicati | on and Information Distribution |
| FEMA IS 520 (EPC) – Continuity of Operations: F | Pandemic Flu |
| FEMA IS 522 (EPC) – Exercising Pandemic Cont | inuity of Operations Plans |
| FEMA IS 701a (EPC) – NIMS Multi-Agency Coord | dination |
| FEMA IS 702a (EPC) – NIMS Public Information | Systems |



ENVIRONMENTAL HEALTH

Highlights in FY 2013 include:

- "Met" all minimum program requirements evaluated during sewage program accreditation review.
- "Met" 16 of 20 minimum program requirements evaluated during food service program accreditation review. Successfully implemented plan of correction for the 4 "unmet" minimum program requirements.
- "Met" all minimum program requirements evaluated during the private/type III and the type II water supply annual program evaluations.
- Provided ServSafe Food Service Manager Certification courses to licensed food service establishments.
- Conducted weekly E. coli monitoring of 4 great lakes beaches and 2 inland lakes beaches.

| Charcoal Radon Test Kits | 2013 | 2012 | 2011 |
|----------------------------------|------|------|------|
| Number of Kits Distributed | 164 | 96 | 152 |
| Campground Services | 2013 | 2012 | 2011 |
| Annual Licensing Inspections | 67 | 66 | 69 |
| Follow-up Inspections | 0 | 1 | 1 |
| Temporary Campground Inspections | 3 | 5 | 2 |
| Beach Monitoring Services | 2013 | 2012 | 2011 |
| Public Beaches | 126 | 112 | 112 |
| Actively Monitored | 6 | 14 | 14 |

| Food Service Participation | 2013 | 2012 | 2011 |
|--------------------------------------|------|------|------|
| Total Inspections | 665 | 708 | 630 |
| Fixed Food Inspections | 421 | 448 | 398 |
| Temporary Food Inspections | 191 | 207 | 199 |
| Water Supply Participation | 2013 | 2012 | 2011 |
| Well Permits | 152 | 189 | 142 |
| Site Evaluations | 152 | 169 | 109 |
| Type II Sanitary Surveys | 77 | 74 | 66 |
| Enforcement Actions | 0 | 1 | 4 |
| Sewage Services | 2013 | 2012 | 2011 |
| Sewage System Site Evaluations | 175 | 176 | 202 |
| Sewage System Permits | 163 | 183 | 183 |
| Sewage System Final Inspections | 146 | 136 | 135 |
| SESC Services | 2013 | 2012 | 2011 |
| Initial Site Evaluations | 76 | 118 | 55 |
| Permits Issued | 76 | 93 | 90 |
| Construction Inspections | 40 | 15 | 45 |
| Public Swimming Pool Participation | 2013 | 2012 | 2011 |
| Public Swimming Pool Inspections | 44 | 47 | 42 |
| Public Spa Pool Inspections | 45 | 44 | 41 |
| Follow-up Inspections | 19 | 5 | 3 |
| Complaint Investigation Type | 2013 | 2012 | 2011 |
| Septic Complaints | 8 | 8 | 13 |
| Well Complaints | 1 | 0 | 0 |
| Food Service Complaints | 10 | 5 | 5 |
| SESC Complaints | 0 | 1 | 1 |
| Dept. of Human Services Complaint | 2 | 0 | 0 |
| Total Complaints | 21 | 14 | 19 |
| Existing Facility Evaluations | 2013 | 2012 | 2011 |
| Existing Sewage System Inspections | 13 | 11 | 5 |
| Existing Water Supply Inspections | 5 | 1 | 0 |
| Total Existing Facility Evaluations | 18 | 12 | 5 |
| DHS Environmental Health Inspections | 2013 | 2012 | 2011 |
| Part A | 3 | 4 | 5 |
| Part B | 1 | 1 | 1 |
| Part A and Part B | 25 | 20 | 18 |
| Follow-up Inspections | 2 | 0 | 0 |
| Total MDHS Inspections | 31 | 25 | 24 |



PERSONAL & FAMILY HEALTH

Highlights in FY 2013 include:

- Accreditation "Met" all indicators for most programs during initial review. Corrective plans of action were submitted and accepted for all indicators not met at initial review.
- "Met" all performance indicators for our WIC Management Evaluation follow up site visit.
- Increased percentage of women initiating breastfeeding from 68% to 92%.
- Created Nutrition Education Malls in two LMAS offices.
- Enrolled the C.A.M.P. as a VFC Provider. This is the School Based Adolescent Health Center in Newberry.
- Clinical staff began entering Family Planning and Breast & Cervical Cancer Control Program encounters into the electronic health record.
- Began e-prescribing contraceptives for Family Planning clients.
- Began using data loggers to monitor vaccine storage temperatures.
- Collaborated in creating the Alger Baby Closet in Munising, providing families with donated items for their infants/children.
- Began providing Maternal & Infant Health Services through Little Ones of the UP, LLC.

| Tuberculosis Screening and Control | 2013 | 2012 | 2011 |
|--|-------------|---------------|----------|
| Number of TB tests performed | 93 | 101 | 104 |
| Immunizations Program | 2013 | 2012 | 2011 |
| Immunizations administered to clients | 1882 | 2210 | 2314 |
| Breast & Cervical Cancer Control Program | 2013 | 2012 | 2011 |
| LMAS clients | 196 | 193 | 201 |
| Tribal clients | 239 | 236 | 199 |
| Total clients enrolled | 435 | 429 | 400 |
| BCCCP services provided to LMAS clients | 186 | 186 | 196 |
| Family Planning Program | 2013 | 2012 | 2011 |
| Unduplicated clients | 349 | 401 | 414 |
| Family Planning services provided, excluding contraceptives | 1083 | 1354 | 1497 |
| Total Family Planning contraceptives administered/dispensed, excluding condoms | 1936 | 2199 | 2463 |
| WIC Program | 2013 | 2012 | 2011 |
| Unduplicated clients | 1415 | 1406* | 1449 |
| RN/Registered Dietician services provided | 2747 | 2923 | 2990 |
| * Pregnant women = 262; Post Partum Women = 663 | = 117; Infa | ints = 364; (| Children |
| Hearing and Vision Program | 2013 | 2012 | 2011 |
| Hearing Screenings | 1295 | 1904 | 1211 |
| Vision Screenings | 1322 | 1835 | 1949 |
| Maternal & Infant Health Program | 2013 | 2012 | 2011 |

220

N/A

. . . .

N/A

| | | | ,0. | MIHP Services provided | 1223 | N/A | N/A |
|---------------------------|------|------|------|---|------------|------|------|
| | | | | | | | |
| Communicable Disease Type | 2013 | 2012 | 2011 | Communicable Disease Type | 2013 | 2012 | 2011 |
| Animal Bite | 3 | 3 | 2 | Influenza | 5 | 6 | 10 |
| Blastomycosis | 0 | 0 | 1 | Influenza-like disease | 334 | 505 | 135 |
| Campylobacter | 6 | 13 | 3 | Legionellosis | 0 | 1 | 0 |
| Chicken Pox (varicella) | 5 | 2 | 2 | Lyme Disease | 1 | 0 | 0 |
| Chlamydia | 53 | 43 | 38 | Meningitis, Aseptic | 2 | 2 | 0 |
| Coccidioidomycosis | 0 | 0 | 1 | Meningitis, Bacterial Other | 0 | 0 | 0 |
| Cryptococcosis | 0 | 2 | 2 | Mycobacterium-other | 0 | 1 | 1 |
| Cryptosporidiosis | 0 | 4 | 2 | Norovirus | 0 | 2 | 0 |
| Gastrointestinal Illness | 19 | 17 | 0 | Pertussis | 2 | 4 | 2 |
| Giardiasis | 9 | 5 | 3 | Rabies-Animal | 0 | 0 | 2 |
| Gonorrhea | 7 | 3 | 6 | Salmonellosis | 4 | 4 | 3 |
| Guillain-Barre Syndrome | 1 | 1 | 1 | Shigellosis | 1 | 1 | 0 |
| Head Lice (aggregate) | 10 | 32 | 18 | Shiga toxin-producing E.coli | 0 | 0 | 0 |
| Hepatitis A | 0 | 4 | 0 | Strep Throat (aggregate) | 63 | 154 | 21 |
| Hepatitis B, Acute | 0 | 1 | 0 | Streptococcus pneumoniae, drug resistant | 0 | 1 | 1 |
| Hepatitis B, Chronic | 2 | 4 | 1 | Streptococcus pneumoniae, Inv. | 1 | 2 | 1 |
| Hepatitis C, Acute | 2 | 1 | 3 | Syphillis, Primary | 0 | 0 | 0 |
| Hepatitis C, Chronic | 28 | 36 | 30 | VZ Infection, unspecified | 0 | 1 | 4 |
| Histoplasmosis | 0 | 0 | 0 | Source: Data submitted to MDSS for the four | r counties | | |

Unduplicated clients





| Last Name | First Name | Job Title | County |
|--------------|------------|--|-------------|
| Becker | Rebecca | Nurse Practitioner | Mackinac |
| Bosanic | Shaunta | IT Coordinator | Schoolcraft |
| Brow | Lance | EH Sanitarian I | Luce |
| Burton | Sandra | General Clerk II | Luce |
| Butcher | Joy | General Clerk | Luce |
| Butkovich | Catherine | EH/PH Technician | Luce |
| Charbonneau | Paula | Administrative Assistant | Luce |
| Davidson | Lisa | Nurse Practitioner | Luce |
| Derusha | Nicholas | Health Officer/Administrator | Luce |
| Duflo | Kristina | General Clerk | Luce |
| Edmunds | David | Custodian | Alger |
| Garrett | Lisa | WIC Breastfeeding Peer Counselor | Luce |
| Harris | Babette | WIC/CSHCS Coordinator | Alger |
| Hoder | Debbie | Personal & Family Health Services Director | Luce |
| Hubble | Jennifer | EH Coordinator I | Schoolcraft |
| lson | Ann | Human Resources Manager | Luce |
| Lipnitz | Julie | Registered Nurse | Mackinac |
| Lussman | Jean | Registered Nurse Lead | Alger |
| Matheny | Donna | Technician | Mackinac |
| McCune | Mark | Emergency Preparedness Coordinator | Schoolcraft |
| Moseley, Jr. | Thomas | EH Sanitarian I | Alger |
| Nelson | Clarine | Registered Nurse | Schoolcraft |
| Nelson | Staci | General Clerk | Mackinac |
| Noldy | Susan | Administrative Assistant | Luce |
| Ott | Kerry | Emergency Preparedness Coordinator | Schoolcraft |
| Pavey | Amy | Finance Director | Luce |
| Peterson | Hillary | Technician | Schoolcraft |
| Rahilly | Elizabeth | Registered Nurse | Luce |
| Richey | Julie | Registered Dietitian | Schoolcraft |
| Shaulis | Lori | Finance Specialist II | Luce |
| Shortridge | Carla | General Clerk II | Alger |
| Smith | Linda | EH Coordinator I | Schoolcraft |
| Stempki | Lewis | EH Technician | Mackinac |
| Suggitt | Elizabeth | EH Coordinator I | Mackinac |
| Terrian | James | Medical Director | Luce |
| Thomas | Tracci | General Clerk II | Mackinac |
| Warth | Lynn | WIC Breastfeeding Peer Counselor | Schoolcraft |
| Weber | Rebecca | General Clerk | Schoolcraft |